

120W/24V Industrial DIN Rail Power Supply (SOP-2405)

120W Industrial Power Supply



- ➤ Power Input: AC 90~264V
- Support production for short circuit/over current/over voltage
- Wide operation temperature range: -40℃~70℃
- 100% full load aging test
- High efficiency, long life time and high reliability
- Meet EMC Standard

Application

- Industrial Control System
- Semiconductor fabrication equipment
- Factory automation
- Electro-mechanical apparatus

Description

SOP-2405 is one economical slim 120W industrial DIN Rail power supply series, adapting to be installed on TS-35/7.5 or TS-35/15 mounting rails. The entire series adopts the full range AC input from 90VAC to 264VAC and conforms to EN61000-3-2, the norm the European Union regulates for harmonic current.

SOP-2405 is designed with metal housing that enhances the unit's power dissipation. With working efficiency up to 90%, the entire series can operate at the ambient temperature between -40°C to 70°C under air convection. It is equipped with constant current mode for over load protection, fitting various inductive or capacitive applications. The complete protection functions and relevant certificates for industrial control apparatus make GWS-DP120-24 a very competitive power supply solution for industrial applications.

Technical Specifications



Model	SOP-2405		
	Group of Output	1	
	DC Voltage	24V DC	
	Default Output Voltage	24.00-24.2V (VIN: 220VAC / LOAD: 0A)	
	Output Rated Current	5A	
	Output Current Range	0-5A	
	Output Rated Power	120W	
	Total Peak Output Power	Up to 180W(Sustainable time <u>10</u> S/220VAC)	
	Peak Output Current	7.5A(Sustainable time <u>10</u> S/220VAC)	
Output	Ripple noise	Peak - Peak ≤100mV (Test Method: The terminal shall be in parallel with capacitance of 0.1uF and 47uF, testing at 20MHz)	
	Output Regulation Range	DC22.5~28V	
	Stabilized Voltage Precision	±1% (@ 90-264Vac input, 100% load)	
	Line Regulation	±0.5% (@ 90-264Vac input, 100% load)	
	Load Regulation	±1% (@ 90-264Vac input, 100% load)	
	Temperature Coefficient	±0.03%/°C	
	Output Start Time	< 1S @ nominal input (100% load)	
	Output Hold Time	> 20ms @ 115Vac,	
		> 115 ms @ 230Vac (100% load)	
	Voltage Overshoot	≤5%	
	Input Voltage Range	90~264VAC	
	Input Rated Voltage Range	100~240VAC	
	Frequency Range	47Hz~63Hz	
Input	Rated Frequency	50/60Hz	
	Starting Voltage	90V AC	
	Efficiency	> 90.0% @ 115VAC, > 91.0% @ 230VAC	
	Input Current	< 2.20A @ 115VAC, < 1.10A @ 230VAC	



	1 1 00 11 0 1	.054 0 415			
	inrush Starting Current	< 35A @ 115Vac & 230VAC			
	Power Factor		> 0.99 @ 115VAC, > 0.93 @ 230VAC,		
Protection		Over power	144~180W Swing machine (Testing method: Increase the output current until enabling the protection. Protection mode:Swing machine, Self-recovery after over-power released.)		
		Over voltage	30-36V Swing machine (Short circuit the Pin1-2 of U8, swing machine, Output recovery		
		Over current	protection. Protection mode:Swing machine, Self-recovery after over-current released.)		
		Short circuit	It achieves the long-term short circuit by connecting a sufficient cross-sectional area copper cable (Length at 15cm±5cm) with power output port. Self-recovery to normal after removing the short circuit.		
Operation Environme nt	Operation Temperature and Humidity -30∼70℃; 20%∼95%RH				
	Storage Temperature and Humidity		-40°C~85°C; 10%~95%RH non-condensing		
	Libration		Frequency range: 10 ~ 500Hz, Acceleration: 2G, Each sweep cycle 10min. Six sweeps along the X, Y, and Z axis		
	Surge		Acceleration: 20G, Duration time: 11mS, Three shocks along X, Y and Z axis		
	Altitude		2000m		
Safety and EMC Standard @25℃	Security Standard		GB4943/EN60950 ■Reference □Certification		
	Dielectric Strength		Input—Output:3KVAC/10mA; InputCase:1.5KVAC/10mA; OutputCase:0.5KVDC/10mA Time for each testing is 1min.		
	Grounding Test		Test Condition: 32A/2min; Ground bond: < 0.1 ohms.		

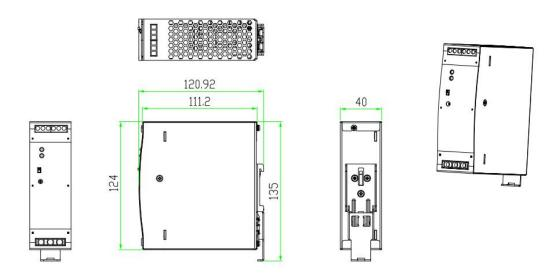




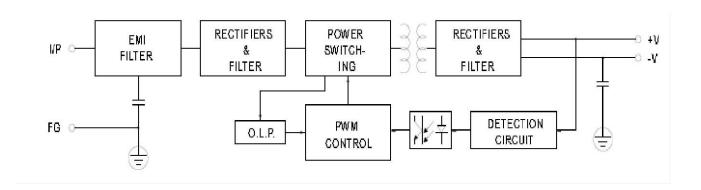
	Leakage Current		Input to GND ≤3.5mA; Input to output ≤0.25mA (Input 264Vac, 63Hz)
	Insulation Resistance		Input—Output: 10M ohms;
	ENAL.	Conducted Interference	EN55022, EN55024, FCC PART 15 CLASS B
	EMI	Radiated Interference	EN55022, EN55024, FCC PART 15 CLASS B
	Harmonic current		EN61000-3-2 CLASS D
	EMS	Conducted Emission	EN61000-4-6 Level3
		Radiated Emission	EN61000-4-3 Leve3 criterion B
		Power Frequency Emission	EN61000-4-8 Level3
		Electrostatic Emission	EN61000-4-2 Level4 criterion B
		EFT	EN61000-4-4 Level4 criterion B
		Surge	EN61000-4-5 Level4 criterion B
		Dip and Interruption	EN61000-4-11
Dimensions (L*W*H)			135*121*40mm

Dimensions





Block Diagram

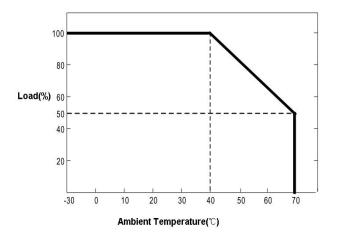


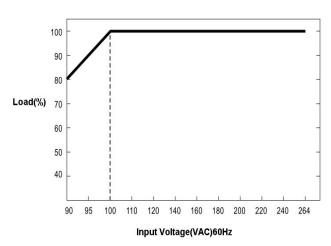
Derating Curve

Static Characteristic Curve









Contact Us

SOPROLEC
ZAC DE L'EPINE
72460 SAVIGNE L'EVEQUE
FRANCE

+33 (0)2 43 76 44 76 contact@soprolec.com