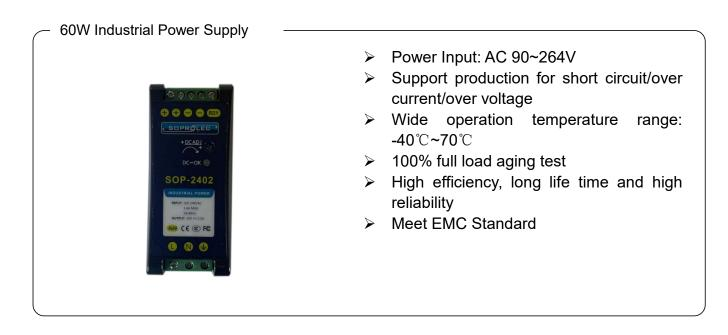


# 60W/24V Industrial DIN Rail Power Supply

## (SOP-2402)



#### Application

- Industrial Control System
- Semiconductor fabrication equipment
- Factory automation
- Electro-mechanical apparatus

#### Description

SOP-2402 is one economical slim 60W DIN Rail industrial power supply series, adapting to be installed on TS-35/7.5 or TS-35/15 mounting rails. The entire series adopts the full range AC input from 90VAC to 264VAC and conforms to EN61000-3-2, the norm the European Union regulates for harmonic current.

SOP-2402 is designed with metal housing that enhances the unit's power dissipation. With working efficiency up to 89%, the entire series can operate at the ambient temperature between  $-40^{\circ}$ C to  $70^{\circ}$ C under air convection. It is equipped with constant current mode for over load protection, fitting various inductive or capacitive applications. The complete protection functions and relevant certificates for industrial control apparatus make GWS-DP60-24 a very competitive power supply solution for industrial applications.

#### **Technical Specifications**

SOPRŐLEC

0

Model	SOP-2402		
	Group of Output	1	
	DC Voltage	24V DC	
	Default Output Voltage	24.00-24.2V (VIN: 220VAC / LOAD: 0A)	
	Output Rated Current	2.5A	
	Output Current Range	0-2.5A	
	Output Rated Power	60W	
	Total Peak Output Power	Up to 90W(Sustainable time <u>10</u> S/220VAC)	
	Peak Output Current	3.75A( Sustainable time <u>10</u> S/220VAC)	
Output	Ripple noise	Peak - Peak ≤100mV (Test Method: The terminal shall be in parallel with capacitance of 0.1uF and 47uF, testing at 20MHz)	
	Output Regulation Range	DC22.5~28V	
	Stabilized Voltage Precision	±1% (@ 90-264Vac input, 100% load)	
	Line Regulation	±0.5% (@ 90-264Vac input, 100% load)	
	Load Regulation	±1% (@ 90-264Vac input, 100% load)	
	Temperature Coefficient	±0.03%/°C	
	Output Start Time	< 1.5S @ 115VAC	
	Output Hold Time	> 20ms @ 115VAC,	
		> 125 ms @ 230Vac (100% load )	
	Voltage Overshoot	≤5%	
	Input Voltage Range	90~264VAC	
	Input Rated Voltage Range	100~240VAC	
	Frequency Range	47Hz~63Hz	
Input	Rated Frequency	50/60Hz	
	Starting Voltage	90V AC	
	Efficiency	> 85.0% @ 115Vac, > 89.0% @ 230Vac	
	Input Current	< 1.40A @ 115Vac, < 0.80A @ 230Vac	
	Inrush Starting Current	< 20A @ 115Vac, < 35A @ 230Vac	
	Power Factor	PF>0.6 (at full load)	

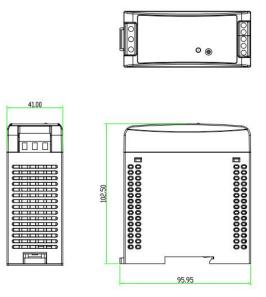


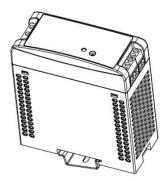
		Over power	78~97W Swing machine (Testing method: Increase the output current until enabling the protection. Protection mode:Swing machine,
Protection	Output	Over voltage	to normal after removing the short circuit)
		Over current	Note: Do not use external voltage. 3~3.75A Swing machine (Testing method: Increase the output current until enabling the protection. Protection mode:Swing machine, Self-recovery after over-current released.)
		Short circuit	It achieves the long-term short circuit by connecting a sufficient cross-sectional area copper cable (Length at 15cm±5cm) with power output port. Self-recovery to normal after removing the short circuit.
	Operation Temperature and Humidity		-40~70℃; 20%~95%RH
Operation Environme nt	Storage Temperature and Humidity		-40°C~85°C; 10%~95%RH non-condensing
	Libration		Frequency range: 10 ~ 500Hz, Acceleration: 2G, Each sweep cycle 10min. Six sweeps along the X, Y, and Z axis
	Surge		Acceleration: 20G, Duration time: 11mS, Three shocks along X, Y and Z axis
	Altitude		2000m
	Security Standard		GB4943/EN60950 ■Reference □Certification
Safety and EMC Standard @25℃	Dielectric Strength		Input—Output:3KVAC/10mA; InputCase:1.5KVAC/10mA; OutputCase:0.5KVDC/10mA Time for each testing is 1min.
	Grounding Test		Test Condition: 32A/2min; Ground bond: $<$ 0.1 ohms.
	Leakage Current		Input to GND ≤3.5mA; Input to output ≤0.25mA (Input 264Vac, 63Hz)
	Insulation Resistance		Input—Output: 10M ohms;
	EMI	Conducted	EN55022, EN55024, FCC PART 15 CLASS B



		Interference	
		Radiated Interference	EN55022, EN55024, FCC PART 15 CLASS B
Harmonic currer		t	EN61000-3-2 CLASS D
		Conducted Emission	EN61000-4-6 Level3
	EMS	Radiated Emission	EN61000-4-3 Leve3 criterion B
		Power Frequency Emission	EN61000-4-8 Level3
		Electrostatic Emission	EN61000-4-2 Level4 criterion B
		EFT	EN61000-4-4 Level4 criterion B
		Surge	EN61000-4-5 Level4 criterion B
		Dip and Interruption	EN61000-4-11
Dimensions			95.95*102.5*41mm

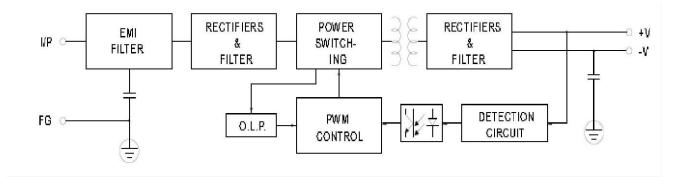
## **D**imensions



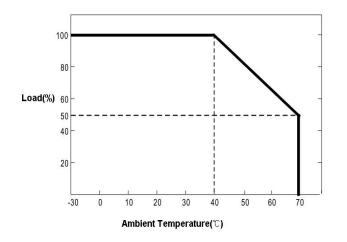




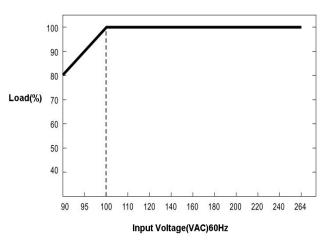
### **Block Diagram**



**Derating Curve** 



**Static Characteristic Curve** 



## **Contact Us**

SOPROLEC ZAC DE L'EPINE 72460 SAVIGNE L'EVEQUE FRANCE +33 (0)2 43 76 44 76

contact@soprolec.com