PROVEN PERFORMANCE

Customers in over 50 countries and in diverse markets and sectors.





Email: SaleS@kineo.cn

(All trademarks and logos in this brochure are property of and registered by their respective owners.)

K1E59-2401 K1E62

Kinco

VFD

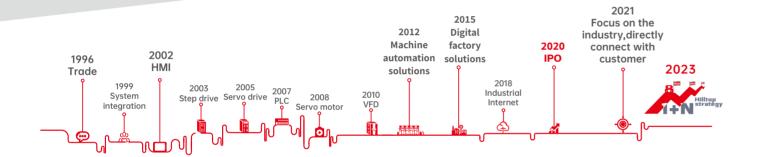
Kinco KC100 high performance vector inverter



About us

01





Shanghai Kinco Automation Co., Ltd. focuses on R&D, production, sales and technical services of automation standard products and intelligent hardware products, which is a leading supplier of machine automation and intelligent solutions for factories in China.

In 1996, Kinco has been providing total automation solutions for global industrial automation equipment manufacturers by relying on standard automation products such as HMI, servo system, stepping system, PLC, low-voltage inverter, etc. to penetrate into the industry,making China's automation solutions prevail all over the world. The company's HMI products have led the wave of HMI popularization in China, and its market share has maintained a leading position among local brand manufacturers for many years.

With the mission of "Making China's manufacturing become the top manufacturing in the world", Kinco company insists on investing a large amount of resources in the research and development of automated technology platforms, and sets up R&D facilities in Shanghai, Shenzhen and Changzhou. Kinco company has an automated technology platform that covers all aspects of control, drive, human-machine interaction, communication and electromechanical integration design. In the field of machine automation, Kinco focuses on the industry and has developed special solutions for logistics automation, service robots, medical instruments, professional drones, 3C machine tools, ozone and other industries

In the field of smart factory, Kinco provides customers with the most easy-to-implement smart factory solutions for manufacturing companies at the field implementation level, PLC control and communication level, Scada and system integration level, and MES management level through its comprehensive automation technology platform and software system developed for smart factory.

With the vision of "creating a better life intelligently" and adhering to the values of "maintain conscience in growth and hold ingenuity in innovation", Kinco is a platform to help employees maximize their creative potential and a partner to help customers succeed in innovative management. We develop products and operate businesses with innovative thinking and practical spirit, adhere to ideals, and expect human creativity to make the world more wonderful.

KC100 series inverter

High performance vector inverter

Kc100 series inverter is a cost-effective product developed by Kinco based on a new technology platform. KC100 adopts narrow book-shape design, European crimping terminal and independent air duct design, which has many advantages such as convenient installation, convenient wiring, excellent heat dissipation, excellent performance and comprehensive protection. KC100 is systematic, process-oriented and strict in the development process of software, hardware and structure, paying attention to details and user experience. In the production and manufacturing process, KC100 relies on a complete quality process system to realize automatic tooling testing of all veneers and complete machines to ensure product quality.



Voltage level

Single-phase 220V model

Three-phase 380V model

0.75-5.5kW

Telecommunication

0.4-2.2kW

Support RS485 standard Modbus

Terminal configuration

4 *digital inputs 1 *analog input

1* relay output 1* analog output

1 *digital output 1*RS485 communication

Industry applications

It can be widely used in sewage treatment, manufacturing production lines, fan ventilation systems, logistics and transportation, air conditioner cooling systems, woodworking machinery, and various automated production equipment and other industries.

Contents

02 Product Features06 Naming rules & Parameters07 Technical Specifications08 Size drawing09 Terminal wiring diagram &

Function Description

10 Keyboard Operations

EMC Filter selection

KC100 series inverter High performance vector inverter

KC100 series inverter High performance vector inverter

Product Feature

Product highlights Compact structure, save space Powerful Kinco software + Excellent suppression protection function + High quality + High quality

Compact structure save space

- Narrow book-shape design, as small as 65mm, can be rail, vertical mounted;20% less space than previous generations;
- European crimping terminal, 10 terminals without tightening screws, can improve assembly efficiency by 30%;
- Support network port connected to external keyboard and use standard MODBUS communication protocol and scheme.



Product Feature

Powerful Kinco software

- Various frequency channel selections such as panel, analog, communication, pulse, PID, multi-speed, etc.
 Built-in AVR, over-modulation,
- instantaneous non-stop and other functional design, can adapt to complex grid environment;
 High-performance VF control algorithm
- that can achieve full speed range of rated frequency (except zero speed) with 150% load stable operation;
- High-performance SVC control for stable
 operation with 150% load over the full speed range of the rated frequency.

Open loop vector stable operation with 150% load in full speed range

New high-performance vt control algorithm, stable operation at 0.1Hz with 150% load

Excellent suppression protection function

- Overcurrent suppression protection: realtime current monitoring, automatically limit the current to no more than the overcurrent suppression point;
- Overvoltage suppression protection: When no brake resistor is connected, the operating frequency is automatically adjusted or the bus voltage rise is suppressed by flux braking;
- Undervoltage suppression protection (instantaneous non-stop): It can realize the function of instantaneous power loss without stopping;
- Wave-by-wave current limiting: When the sudden load or abnormal conditions such as momentary spikes in the current occurs, it will trigger the wave-by-wave current limit protection, which can limit the rise of the current to a certain extent, so that the current does not exceed the protection value of the inverter, and avoid reporting overcurrent fault and shutdown.
- Heat dissipation treatment: Independent air duct design, close to IGBT device, which can make cooling more efficiently, while the software built-in automatic reduction of carrier frequency according to temperature



Wave-by-wave current limiting

rise (

KC100 series inverter High performance vector inverter

Product Feature

Excellent fault protection function

- Overvoltage, overcurrent fault protection;
- Input phase loss: Detect input phase loss based on bus voltage fluctuations. When phase loss occurs, a certain load is required to detect it;
- Output phase loss: Output phase loss fault can be quickly detected before and during operation;
- Phase to phase short circuit and short circuit to ground fault: quickly detected within 20ms before operation;
- Inverter module overtemperature, parameter selflearning failure, current detection failure.



High quality

■ Fast delivery:

Kinco digital smart factory, using a more advanced overall lean production layout and end-toend quality management system, high production efficiency, to ensure fast delivery;

■ 24h instantaneous response:

Attach importance to customer experience and respond quickly to customer needs through multiple channels of quality service.



Naming Rules & Parameters

■ KC100 series inverter naming rules

KC100-2 S-01R5 G

①-Series

KC100:KC100 Series

3 -Voltage level S: Single-phase 180V ~260V T: Three-phase 320V ~ 460V

5-Adaptive load

G: constant torque load

2-Input voltage

2: AC220V 4: AC380V

4-Adaptive motor power 01R5: 1.5KW

02R2: 2.2KW

05R5: 5.5KW

Note: R stands for decimal point

■ KC100 series inverter specifications and technical parameters

Inverter type	power capacity kVA	Input Current A	Output Current A	Adaptive motor kW
Single-phase 200V ~ 240V	50Hz/60Hz			
KC100-2S-0R40G	1.0	5.3	2.5	0.4
KC100-2S-0R75G	1.5	8.2	4.0	0.75
KC100-2S-01R5G	3.0	14.0	7.5	1.5
KC100-2S-02R2G	4.0	23.0	10.0	2.2
Three-phase 380V~480V	50Hz/60Hz			
KC100-4T-0R75G	1.5	3.4	2.3	0.75
KC100-4T-01R5G	3.0	5.0	3.7	1.5
KC100-4T-02R2G	4.0	5.8	5.5	2.2
KC100-4T-03R7G	5.9	10.5	8.8	3.7
KC100-4T-05R5G	8.5	14.5	13.0	5.5

Technical Specification

■ KC100 series inverter technical specification

Item		Specification
	Rated voltage,Rated frequency	2S: single-phase 200V~240V 50Hz/60Hz, 4T: Three-phase 380V~480V 50Hz/60Hz
Power nput	Allowable fluctuation range of voltage	-15 ~ 10%
	Allowable fluctuation range of frequency	± 5%
	Output voltage	0 ∼ Input voltage
Dutput	Maximum output frequency	600Hz
	Overload capacity	60s at 150% the rated current, 3s at 180% rated current
	Motor control mode	V/F control, Sensorless vector control (SVC), voltage frequency separation control
	Modulation mode	Space Vector Pulse Width Modulation
	Carrier frequency	0.5 kHz ~12.0 kHz
/lain	Speed range	Open-loop vector control: rated load 1:200
ontrol	Startup torque	Open-loop vector control: 150% rated torque at 0.5Hz
enormance	Torque response	Open-loop vector control: < 20ms
	Frequency accuracy	Digit setting: maximum frequency x (± 0.01%); Analog setting: Max frequency x (± 0.2%)
_	Frequency resolution	Digital setting: 0.01Hz; Analog setting: maximum frequency x 0.1%
	Torque boost	Automatic torque improved ,manual torque improved 0.1%-30%
	Dc braking ability	Starting frequency: 0.00Hz ~ maximum frequency; Braking time: 0.0s ~ 100.0s; Brake current value: 0% ~ 150% rated current
	V/F curve	Four Methods: multi-point V/f curve;Reduced torque characteristic curve;
	Acceleration/ deceleration curve	Straight-line or S-curve acceleration/deceleration/Four groups of acceleration/deceleration time
_	Multi-speed running	The product supports up to 8 speeds with the control terminal
	Built-in PID	The function facilitates closed-loop control of process control.
		When the mains voltage changes, the output voltage keeps constant automatically.
	Auto voltage regulation(AVR)	
	Overvoltage/overcurrent stall control	The function limits the current and voltage automatically during operation to prevent frequent trips caused by overvoltage or overcurrent.
1	Fast current limit	The function helps minimize overcurrent faults. Load regenerative energy compensates for voltage reduction during instantaneous power failure,
F	Power dip ride through	allowing the AC drive to continue operating for a short time.
Basic		Running commands can be given through the operating panel, control terminal, or serial port communication,
unction of product	Running command	which can be switched over in various ways.
	Frequency reference	Digital, analog voltage, analog current, pulse and communication all have set.
,	Auxiliary frequency reference	It can implement fine tuning of the auxiliary frequency and frequency synthesis.
		4*digital input terminals, 1 of which supports high-speed pulse input up to 50KHz
I	Input terminals	1*analog input terminal, support 0 ~ 10V/0 ~ 20mA input
		1*relay output terminal, including normally closed and normally open sub;
		1*analog output terminal, support 0 ~ 10V voltage output
	Output terminals	1*digital output terminal, 0.1kHz-50kHz pulse square wave signal output, capable of outputting physical quantities such as set frequency and output frequency
		1*RS485 communication
	Network Port	External keyboard interface
	LED display	Single row 5-digit digital tube, with the same built-in keyboard and external keyboard
	Parameter copy	The external keyboard supports uploading and downloading the functional parameter information of the inverter to achieve fast parameter s
Keyboard	Condition monitoring	Can display setting frequency, output frequency, output voltage, output current and other more than 40 state parameters
op.c.y	Fault Alarm	Overvoltage, undervoltage, overcurrent, short circuit, phase loss, overload, overheating, etc
	- date / tall !!	In the altitude area of more than 1000 meters, due to the thin air caused by the poor heat dissipation effect of the inverter,
1	Installation site	it needs to be derated, and 1% derated for every 100m rise
	Temperature	-10°C - +50°C, please reduce using at + 40°C ~ +50°C
	Humidity	5%RH ~ 95%RH (non-condensation)
	Vibration	
ITVITOTITIETIC		Less than 5.9 m/s2 (0.6g)
	Storage temperature	- 20°C ~ + 60°C
	Over voltage level	OVC III
	Class of contamination	PD2
	Protection grade	IP20
	Installation methods	Wall mounted

Dimension Drawing

■ KC100 series inverter mechanical dimensions (mm)

Note: Please keep enough space when installing, the upper and lower space is recommended to keep >100mm, the left and right space is recommended to keep > 25mm

Hole diameter of installation 3-M4

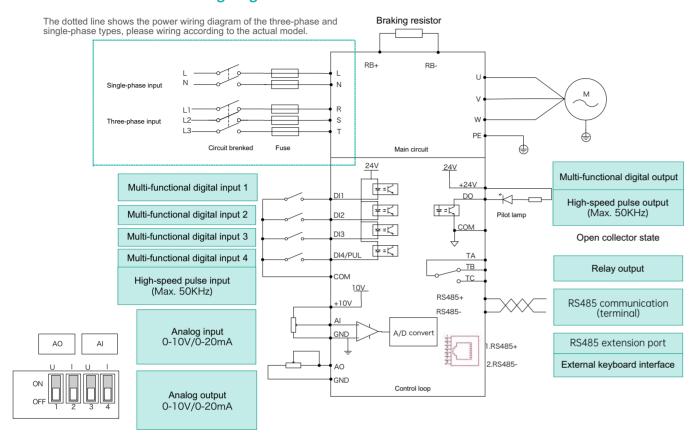
The diameter of installation

Voltage level	Model	Power		D	imensic	on (mn	n)		Mount	ing hole lo (mm)	ocation	Hole diameter	Weight
		(KW)	W	Н	H1	H2	D	D1	W1	W2	W3	(mm)	(kg)
One-phase	KC100-2S-0R40G	0.4											0.05
220VAC	KC100-2S-0R75G	0.75	65	177	168.5	145	148	139	50	45	168	3-M4	0.85
Three-phase	KC100-4T-0R75G	0.75	03	1//	100.5	145	140	137	50	43	100	3 1014	0.90
380VAC	KC100-4T-01R5G	1.5											0.90

Voltage level	Model	Power	er Dimension (mm)					Mounting hole location (mm)			Hole diameter of installation	Weight	
		(KW)	W	Н	H1	H2	D	D1	W1	W2	W3	(mm)	(kg)
One-phase 220VAC	KC100-2S-01R5G	1.5	75	199	190	166	6 163	163 156	60.5	56	191	3-M4	1.20
	KC100-2S-02R2G	2.2											1.20
Three phase	KC100-4T-02R2G	2.2											
Three-phase 380VAC	KC100-4T-03R7G	3.7											1.28
	KC100-4T-05R5G	5.5											

Terminal wiring diagram & Function description

■ KC100 series terminal wiring diagram




■ KC100 series terminal function description

Terminal type	Termina signal	Terminal name	Terminal function description			
	R/L、S、T/N	Three-phase/single-phase input terminals	Connect to the grid			
	U, V, W	Three-phase output terminal	Three-phase AC output, connecting motor			
Main circuit	DC-	Negative end of DC	Common DC bus use			
Main Circuit	DC+(RB+) DC+	Dc bus plus end				
	, , KB+	Brake resistor wiring end	External brake resistor			
	RB-	Brake resistor wiring end				
	⊕	Ground terminal	Shield the ground terminal			
	DI1-DI4	Multifunctional digital input	Active low Effective level:0~15VDC; DI1-DI3 is low speed input; DI4 is used as a high speed; input with a maximum input frequency of 50kHz.			
	DO	High-speed pulse output	High speed pulse output; Maxoutput frequency 50kHz, Also as an open collect output			
	+ 24V	+ 24V	External 24VDC power supply; Output voltage range:24V±10%; Maximum current: 200mA			
	COM	24V power supply ground	Interior isolated from GND			
Control circuit	+10V	+10V analog voltage output	External 10V analog power supply; Output voltage range:10V±10%; Maximum current: 10mA			
	GND	Simulated ground	Interior isolated from COM			
	AI	Analog input	Input voltage/current range:0 ~ 10V/0 ~ 20mA; Select input signal type by dial switch			
	AO	Analog output	Support 0 ~ 10V/0 ~ 20mA; Output Select the output signal type through the dial switch			
	TA-TB-TC	Relay output	Normally closed: TA-TB; Normally open: TA-TC Contact load: 3A/250V AC, 1A/30V DC			
	485+	485 communication positive signal	RS485 communication, support standard MODBUS RTU protocol			
	485-	485 Communication negative signal	N3400 COMMUNICATION, Support Standard MODBOS KTO protocol			

Keyboard Operation

Keyboard operation

Support built-in keyboard and external keyboard, the body keyboard adopts 8 large-size independent keys, no multiplex keys, can avoid the possibility of mispressing easy and quick to achieve control functions, using potentiometer and external keyboard, keyboard cable up to 10 meters.



Note: Can Buy Kinco KC100 network port keyboard: KC100

■ EMC Filter selection

Model	Power (kW)	Specification	Rated current (A)	Order number
KC100-2S-0R40G	0.4	ME440-5	5	18.2.01.0216
KC100-2S-0R75G	0.75	ME440-10	10	18.2.01.0215
KC100-2S-01R5G	1.5	ME440-20	20	18.2.01.0214
KC100-2S-02R2G	2.2	ME440-20	20	18.2.01.0214
KC100-4T-0R75G	0.75	ME466-5	5	18.2.01.0211
KC100-4T-01R5G	1.5	ME466-5	5	18.2.01.0211
KC100-4T-02R2G	2.2	ME466-10	10	18.2.01.0212
KC100-4T-03R7G	3.7	ME466-10	10	18.2.01.0212
KC100-4T-05R5G	5.5	ME466-20	20	18.2.01.0213

09